SKU: ZEN6648-PCB

0	

TECHNICAL SPECIFICATIONS		
Drain	End drain	
Pump Location(s): Select 3	Std. = Standard / Alt LF/RF Optional	
Bath Weight (empty)	190 lbs	
Gallons to Operate	128-146	
ELECTRICAL SPECIFICATIONS		
Motor/Pump	(3) 115v 20AMP GFCI Circuits	
Inline Stainless Steel Heater	(1) 115v 20AMP GFCI Circuit	

BATHERS: 2			
INSTALLATION			
٠	DECK (D)		
•	UNDER MOUNT (U)		
•	ALCOVE (A)		
	FREESTANDING (F)		
	CLAWFOOT (L)		
	PEDESTAL (P)		



# STANDARD FEATURES & ACCESSORIES for PLATINUM COMBINATION

40 Air & Water Massage Jets Back Massage System(s) (14 Jets) Neck Massage Pillow (2 Jets) ( + + Sole Soother Jet(s) Accumassage Back & Neck Jets ⊕ Ultra Flow Jets - 6-Classic Air Jets ( EZ Clean Air Jets (optional) X

# **PUMPS**

Two 2.25 Hydropower 3-speed Pumps (End Drain Tubs) 1.25 Air Power Variable Speed, Pulse & Wave heated Air Pump Quiet Pad Anti-Vibration Mounted Pump

#### **HEATERS**

Stainless Steel Heater Warm Back Rest Tubing Zone

### **CONTROLS**

Air Switch On/Off for Chromatherapy Lighting Air Switch On/Off with digital Temperature Readout Hydro Pumps Electronic Variable Speed Air Massage Control with Automatic Purge & Dry Cycle Control Air Pump 3 Speed Massage: High, Medium or Low

# **PURITY**

HydroClean Water Purity System HydroCleanse

# STANDARD ACCESSORIES

Grab Bar(s) - 2 on End Drain baths - White, Biscuit, Bone, Brushed Nickel, Polished Chrome

Chromatherapy Lighting

Deluxe Cable Drain - White, Biscuit, Bone, Brushed Nickel, Oil Rubbed Bronze, Polished Chrome

Deluxe Cushion Pillow on 2 person baths

Neck Massage Pillow

EZ Level Base

FDA Recipe Non-Toxic Food & Beverage Grade Plumbing (primarily) 30 Point Quality Assurance Factory Test

# REQUIREMENTS

Pump Locations: Select 3

Electrical: Four 115v 20AMP GFCI Circuits Cable Drain and Grab Bars: Select Color / Finish

Tub should not be supported by the lip in any way.

Level tub & screw or glue EZ Level adjustable legs to sub floor.

**CUT OUT DIMENSIONS:** 

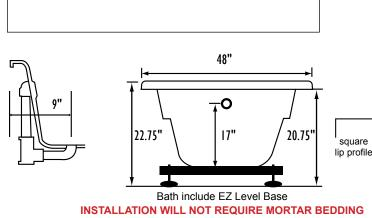
OVALS: A template will be provided

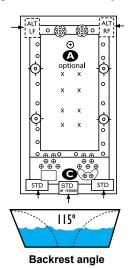
RECTANGLES: Subtract 1" to 1.5" from length & width for hole cut out size

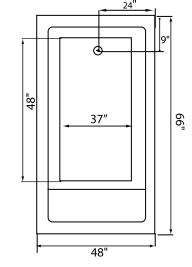
**EZ CLEAN CAST ACRYLIC** LIMITED LIFETIME WARRANTY (UL) us ANSI



- A X HTT® Leg Therapy Air Massage System includes 10 Air Jets on the floor. Optional on Combo Plat and Combo Gold Series
- B X 6 Jet HTT® Back Massage System: N/A on Combo Series-Standard on Plat series







Some standard & most alternate pump locations may stickout past perimeter of the bath 1"-3". NOTE: Graphics may not be to scale. Specifications and features are subject to change without notice and are ± .25". All final measurements should be taken from tub on site. Access 18"x 18" or larger is required for each pump. Consult your contractor for installation requirements.